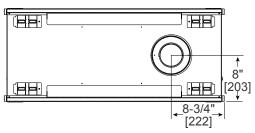
Specifications ST-550T



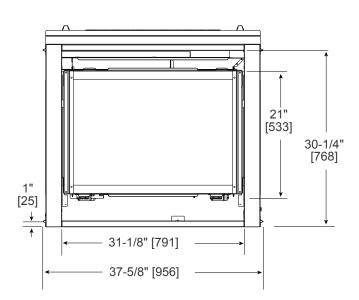
Please consult the manufacturer's installation manual for all details and requirements before making a final design layout decision.

# ST-550T See-Through Direct Vent Gas Fireplace

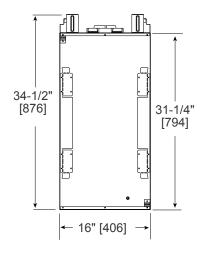
MODEL	FRONT WIDTH		BACK WIDTH		HEIGHT		DEPTH		GLASS SIZE
ST-550T	Actual	Framing	Actual	Framing	Actual	Framing	Actual	Framing	27-3/16 x 18-1/16
	37-5/8	38-1/8	37-5/8	38-1/8	34-1/2	34-3/4	16	15	



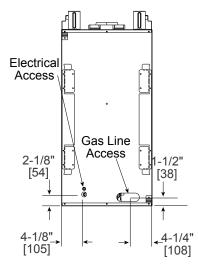
Top View



Front View



Left View



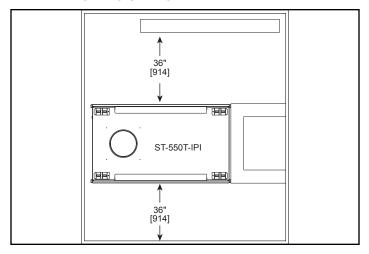
Right View

**Specifications** ST-550T

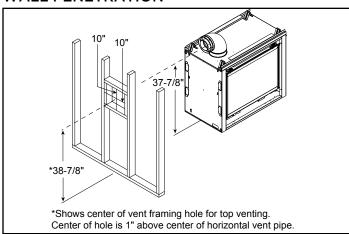
### MINIMUM FIREPLACE CLEARANCES

AREA	TO COMBUSTIBLES
CLEARANCE TO CEILING	31
COMBUSTIBLE/NON-COMBUSTIBLE FLOOR	0
ENDS OF APPLIANCE	1/2
GLASS SIDES OF APPLIANCE	36

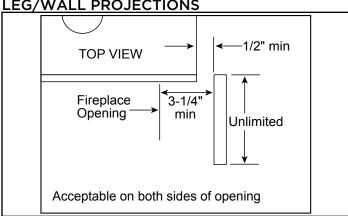
### **APPLIANCE LOCATION**



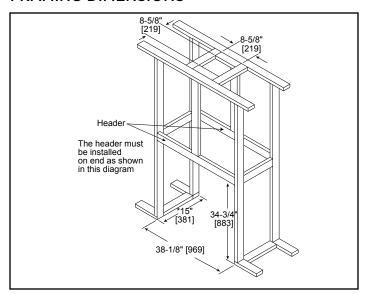
## WALL PENETRATION



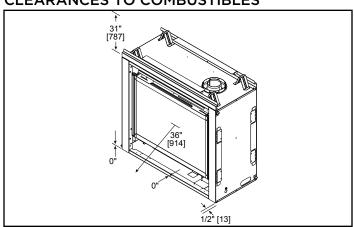
## LEG/WALL PROJECTIONS



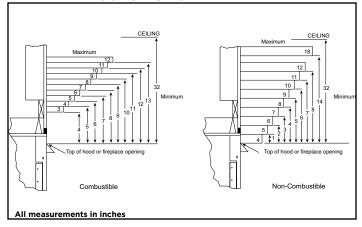
### FRAMING DIMENSIONS



## **CLEARANCES TO COMBUSTIBLES**



## **MANTEL PROJECTIONS**



PRODUCT LISTING CODES				
US	ANSI Z21.88-2014			
CAN	CSA 2.33-2014			
C UL US LISTED	UL307B			

Product information provided is not complete and is subject to change without notice. Product installation must adhere strictly to instructions accompanying product to avoid risk of fire and potential injury.

Additional information can be found online at www.heatnglo.com



