Specifications ST-36TR-IFT

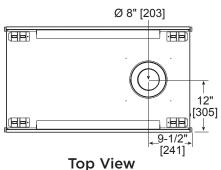


Please consult the manufacturer's installation manual for all details and requirements before making a final design layout decision.

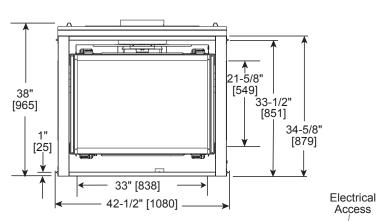
ST-36TR-IFT

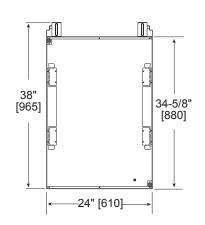
See-Through Direct Vent Gas Fireplace

MODEL	FRONT WIDTH		BACK WIDTH		HEIGHT		DEPTH		GLASS SIZE	
	Actual	Framing	Actual	Framing	Actual	Framing	Actual	Framing	33" x 21-5/8" [838 X 549]	
ST-36TR-IFT	42-1/2" [1080]	43" [1092]	42-1/2" [1080]	43" [1092]	38" [965]	38-1/8" [968]	24" [610]	23" [584]		

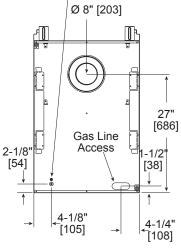


.





Front View



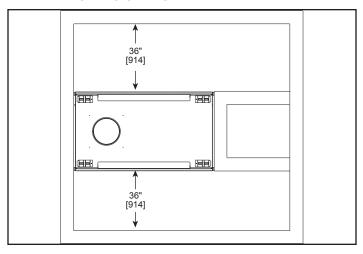
Left View Right View

Specifications ST-36TR-IFT

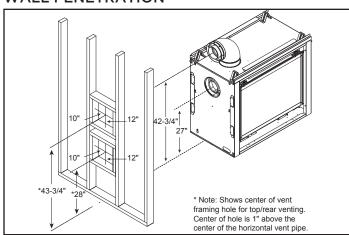
MINIMUM FIREPLACE CLEARANCES

AREA	TO COMBUSTIBLES
CLEARANCE TO CEILING	31
COMBUSTIBLE/NON-COMBUSTIBLE FLOOR	0
ENDS OF APPLIANCE	1/2
GLASS SIDES OF APPLIANCE	36

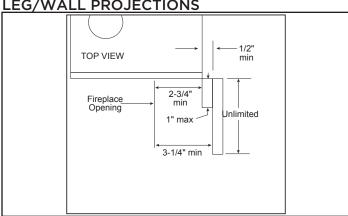
APPLIANCE LOCATION



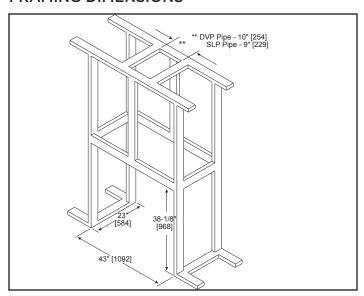
WALL PENETRATION



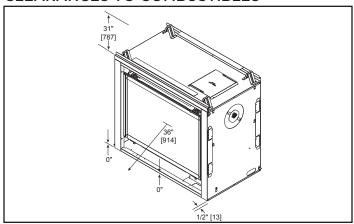
LEG/WALL PROJECTIONS



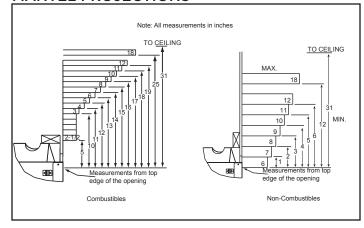
FRAMING DIMENSIONS



CLEARANCES TO COMBUSTIBLES



MANTEL PROJECTIONS



PRODUCT L	PRODUCT LISTING CODES				
US	ANSI Z21.88-2014				
CAN	CSA 2.33-2014				
CUL US LISTED	UL307B				

Product information provided is not complete and is subject to change without notice. Product installation must adhere strictly to instructions accompanying product to avoid risk of fire and potential injury.

Additional information can be found online at www.heatnglo.com



