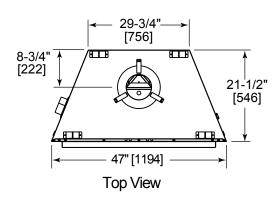
Specifications Reveal RBV4842

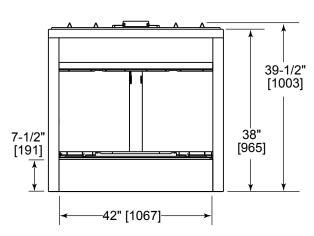


Please consult the manufacturer's installation manual for all details and requirements before making a final design layout decision.

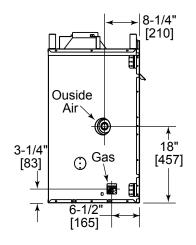
# Reveal RBV4842 B-Vent Gas Fireplace

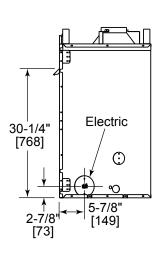
MODEL	FRONT WIDTH		BACK WIDTH		HEIGHT		DEPTH		VIEWING AREA
RBV4842I	Actual	Framing	Actual	Framing	Actual	Framing	Actual	Framing	42 x 21
	47	48	29-3/4	48	39-1/2	39-3/4	21-1/2	22	





Front View



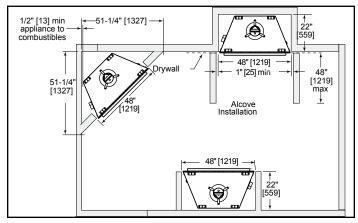


Specifications Reveal RBV4842

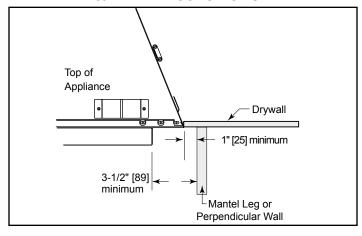
## MINIMUM FIREPLACE CLEARANCES

AREA	TO COMBUSTIBLES (in inches)		
CLEARANCE TO CEILING	30		
COMBUSTIBLE/NON-COMBUSTIBLE FLOOR	0		
SIDES OF APPLIANCE	1/2		
FRONT OF APPLIANCE	36		

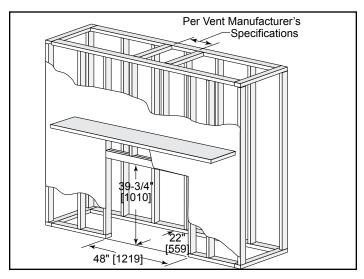
#### APPLIANCE LOCATION



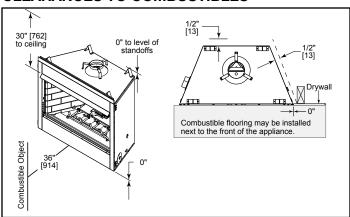
#### MANTEL LEG/WALL PROJECTIONS



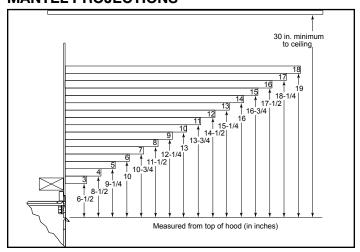
## FRAMING DIMENSIONS



# **CLEARANCES TO COMBUSTIBLES**



# **MANTEL PROJECTIONS**



PRODUCT LISTING CODES				
US	ANSI Z21.50a-2008			
CAN	CSA 2.22a-2008			
C UL US LISTED	UL307B			

Product information provided is not complete and is subject to change without notice. Product installation must adhere strictly to instructions accompanying product to avoid risk of fire and potential injury.

Additional information can be found online at www.heatilator.com



