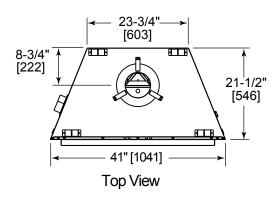
Specifications Reveal RBV4236

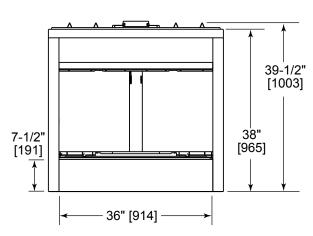


Please consult the manufacturer's installation manual for all details and requirements before making a final design layout decision.

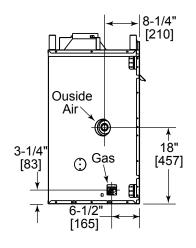
Reveal RBV4236 B-Vent Gas Fireplace

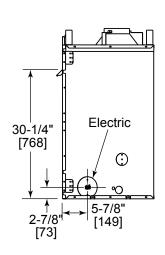
MODEL	FRONT WIDTH		BACK WIDTH		HEIGHT		DEPTH		VIEWING AREA
RBV4236I	Actual	Framing	Actual	Framing	Actual	Framing	Actual	Framing	36 x 21
	41	42	23-3/4	42	39-1/2	39-3/4	21-1/2	22	





Front View



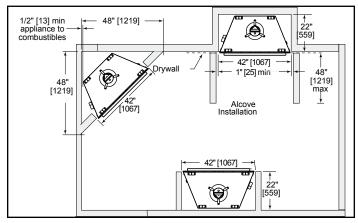


Specifications Reveal RBV4236

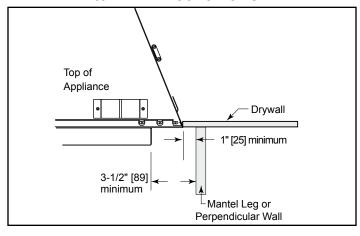
MINIMUM FIREPLACE CLEARANCES

AREA	TO COMBUSTIBLES (in inches)		
CLEARANCE TO CEILING	30		
COMBUSTIBLE/NON-COMBUSTIBLE FLOOR	0		
SIDES OF APPLIANCE	1/2		
FRONT OF APPLIANCE	36		

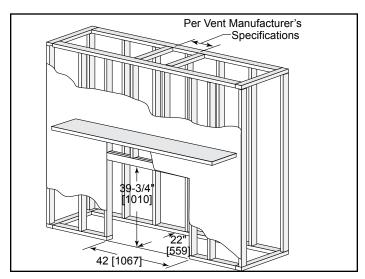
APPLIANCE LOCATION



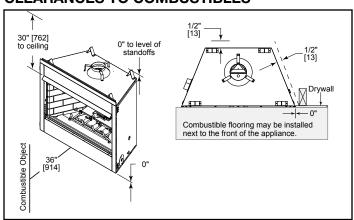
MANTEL LEG/WALL PROJECTIONS



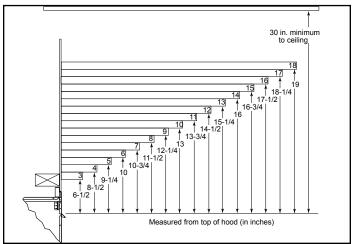
FRAMING DIMENSIONS



CLEARANCES TO COMBUSTIBLES



MANTEL PROJECTIONS



PRODUCT LISTING CODES				
US	ANSI Z21.50a-2008			
CAN	CSA 2.22a-2008			
C (UL) US LISTED	UL307B			

Product information provided is not complete and is subject to change without notice. Product installation must adhere strictly to instructions accompanying product to avoid risk of fire and potential injury.

Additional information can be found online at www.heatilator.com



