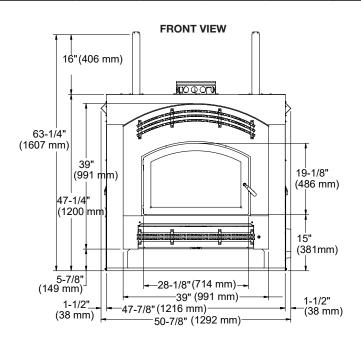
Specifications Pioneer III

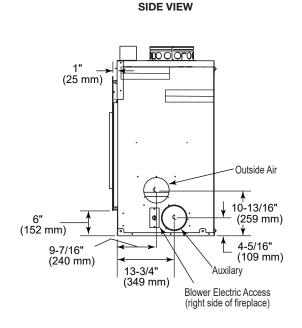


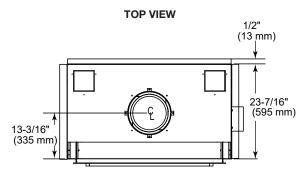
Please consult the manufacturer's installation manual for all details and requirements before making a final design layout decision.

Pioneer III EPA Wood-burning Fireplace

MODEL	FRONT WIDTH		BACK WIDTH		HEIGHT		DEPTH		VIEWING AREA
Pioneer III	Actual	Framing	Actual	Framing	Actual	Framing	Actual	Framing	341 sq in
	47-7/8"	51"	47-7/8"	51"	47-1/4"	63-1/4"	23-1/2"	24-1/2"	

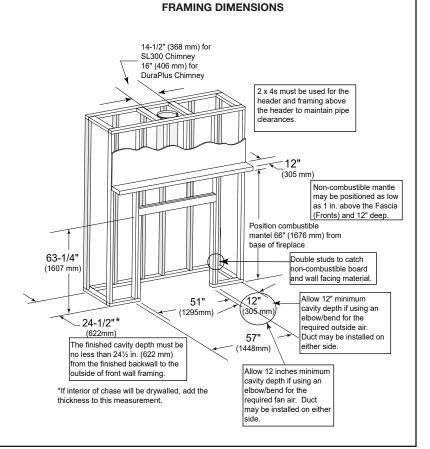






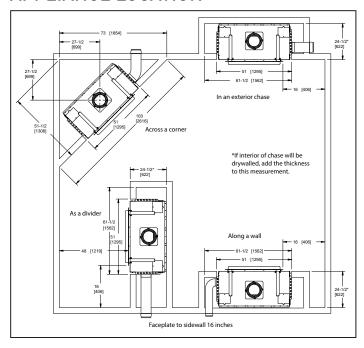
NOTE

The Pioneer III EPA wood fireplace utilizes HHT's SL300 series pipe which has a 10" outer dimension and an 8" inner dimension. Duraplus 8" pipe, which has a 12" outer dimension and an 8" inner dimension, can also be used. Duraplus pipe requires a new starting collar.

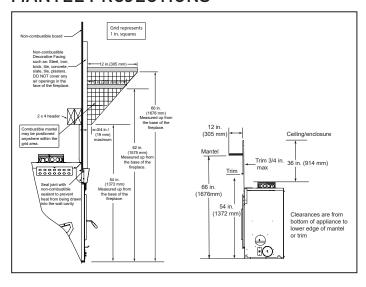


Specifications Pioneer III

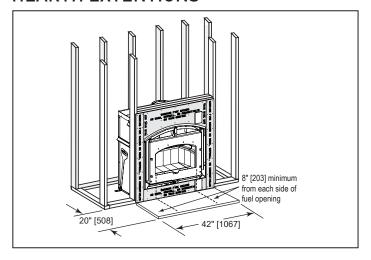
APPLIANCE LOCATION



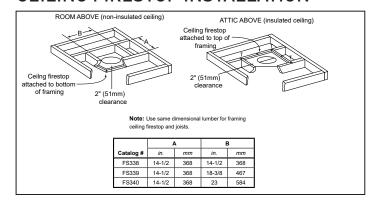
MANTEL PROJECTIONS



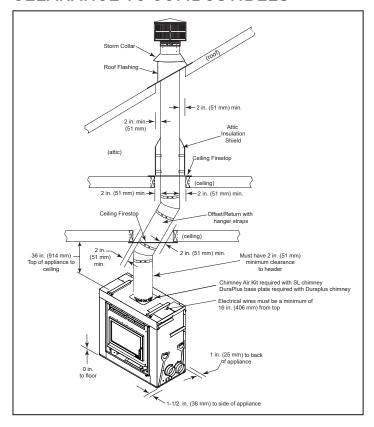
HEARTH EXTENTIONS



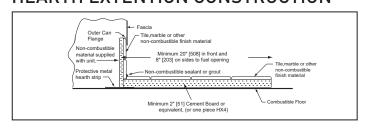
CEILING FIRESTOP INSTALLATION



CLEARANCE TO COMBUSTIBLES



HEARTH EXTENTION CONSTRUCTION



PRODUCT LIS	PRODUCT LISTING CODES				
US	UL 127-2011 (UM) 84-HUD				
Canada	ULC-S610-2018 CSA-B365				

Product information provided is not complete and is subject to change without notice. Product installation must adhere strictly to instructions accompanying product to avoid risk of fire and potential injury.

Additional information can be found online at www.quadrafire.com



