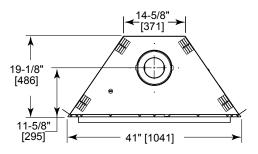
Specifications Novus NNXT4236



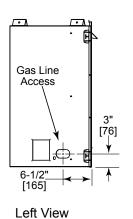
Please consult the manufacturer's installation manual for all details and requirements before making a final design layout decision.

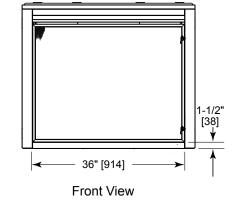
# Novus NNXT4236 Direct Vent Gas Fireplace

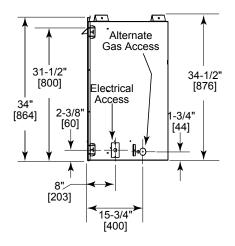
MODEL	FRONT WIDTH		BACK WIDTH		HEIGHT		DEPTH		VIEWING AREA
NNXT4236	Actual	Framing	Actual	Framing	Actual	Framing	Actual	Framing	36 x 22-5/8
	41	42	14-5/8	42	34	34-7/8	19-1/8	19-5/8	



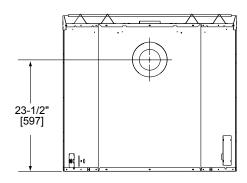
Top View







Right View



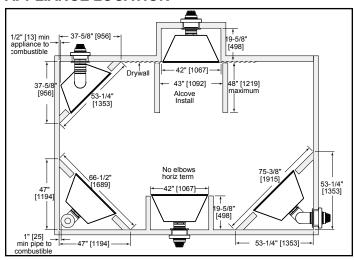
Rear View

Specifications Novus NNXT4236

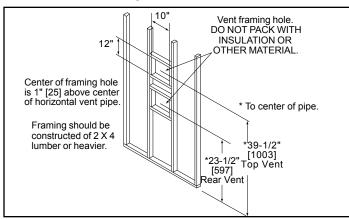
## MINIMUM FIREPLACE CLEARANCES

AREA	TO COMBUSTIBLES (in inches)		
CLEARANCE TO CEILING	30		
COMBUSTIBLE/NON-COMBUSTIBLE FLOOR	0		
SIDES OF APPLIANCE	0		
FRONT OF APPLIANCE	36		

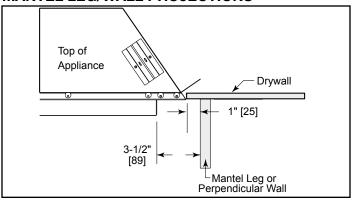
## APPLIANCE LOCATION



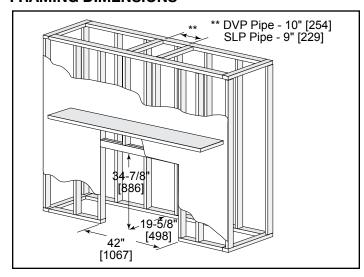
#### WALL PENETRATION



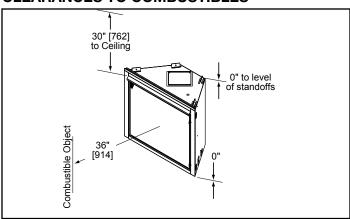
## MANTEL LEG/WALL PROJECTIONS



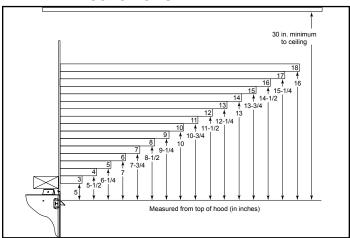
## FRAMING DIMENSIONS



## **CLEARANCES TO COMBUSTIBLES**



## **MANTEL PROJECTIONS**



PRODUCT LISTING CODES				
US	ANSI Z21.88-2002			
CAN	CSA 2.33-M2002			
C UL US LISTED	UL307B			

Product information provided is not complete and is subject to change without notice. Product installation must adhere strictly to instructions accompanying product to avoid risk of fire and potential injury.

Additional information can be found online at www.heatilator.com



