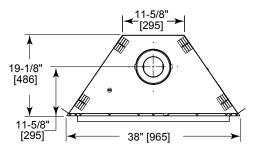
Specifications Novus NNXT3933



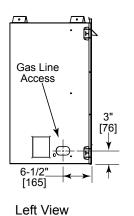
Please consult the manufacturer's installation manual for all details and requirements before making a final design layout decision.

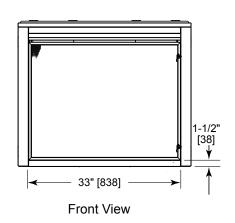
Novus NNXT3933 Direct Vent Gas Fireplace

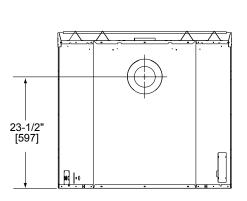
MODEL	FRONT WIDTH		BACK WIDTH		HEIGHT		DEPTH		VIEWING AREA
NNXT3933	Actual	Framing	Actual	Framing	Actual	Framing	Actual	Framing	33 x 22-5/8
	38	39	11-5/8	39	34	34-7/8	19-1/8	19-5/8	



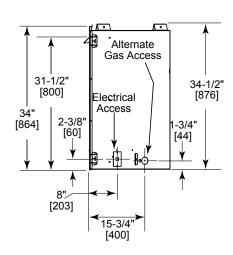
Top View







Rear View



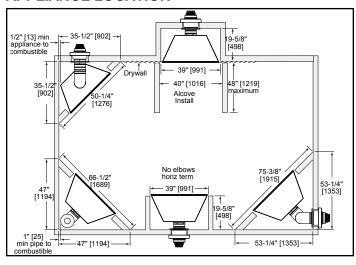
Right View

Specifications Novus NNXT3933

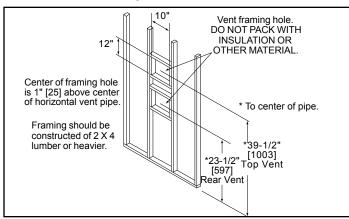
MINIMUM FIREPLACE CLEARANCES

AREA	TO COMBUSTIBLES (in inches)		
CLEARANCE TO CEILING	30		
COMBUSTIBLE/NON-COMBUSTIBLE FLOOR	0		
SIDES OF APPLIANCE	0		
FRONT OF APPLIANCE	36		

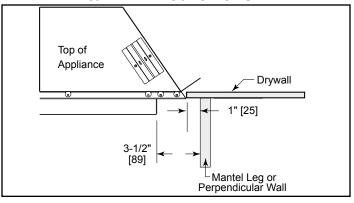
APPLIANCE LOCATION



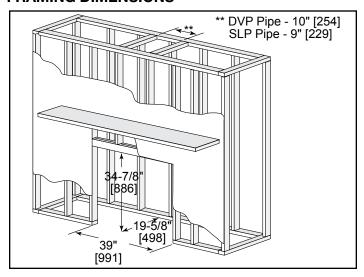
WALL PENETRATION



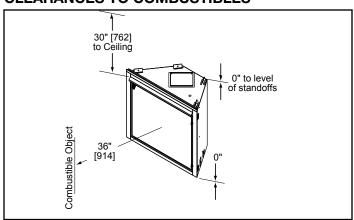
MANTEL LEG/WALL PROJECTIONS



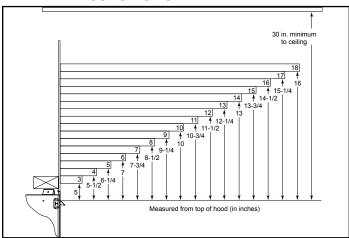
FRAMING DIMENSIONS



CLEARANCES TO COMBUSTIBLES



MANTEL PROJECTIONS



PRODUCT LISTING CODES				
US	ANSI Z21.88-2002			
CAN	CSA 2.33-M2002			
C UL US LISTED	UL307B			

Product information provided is not complete and is subject to change without notice. Product installation must adhere strictly to instructions accompanying product to avoid risk of fire and potential injury.

Additional information can be found online at www.heatilator.com



