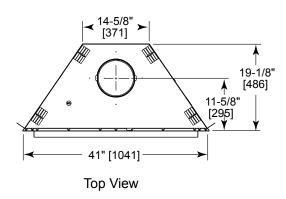
Specifications Novus NBV4236

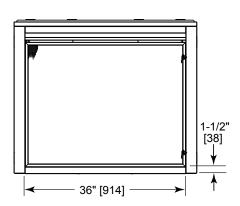


Please consult the manufacturer's installation manual for all details and requirements before making a final design layout decision.

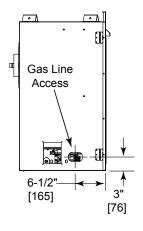
# Novus NBV4236 B-Vent Gas Fireplace

MODEL	FRONT WIDTH		BACK WIDTH		HEIGHT		DEPTH		VIEWING AREA
NBV4236	Actual	Framing	Actual	Framing	Actual	Framing	Actual	Framing	36 x 22-5/8
	41	42	14-5/8	42	35-1/4	34-7/8	19-1/8	19-5/8	

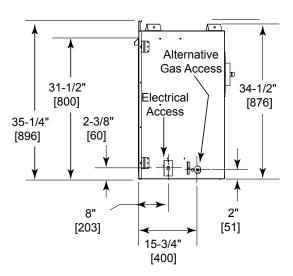




Front View



Left View



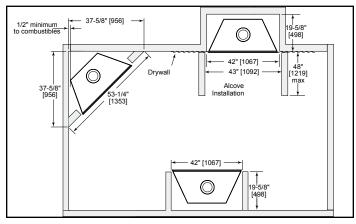
Right View

Specifications Novus NBV4236

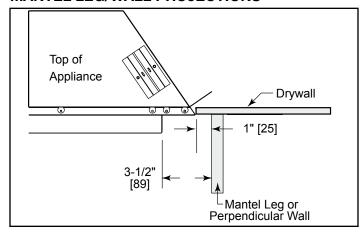
## MINIMUM FIREPLACE CLEARANCES

AREA	TO COMBUSTIBLES (in inches)		
CLEARANCE TO CEILING	32-1/2		
COMBUSTIBLE/NON-COMBUSTIBLE FLOOR	0		
SIDES OF APPLIANCE	0		
FRONT OF APPLIANCE	36		

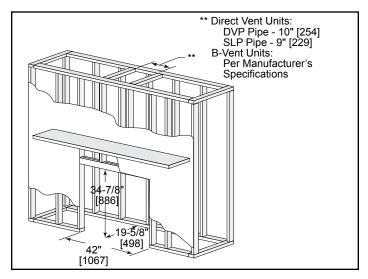
#### **APPLIANCE LOCATION**



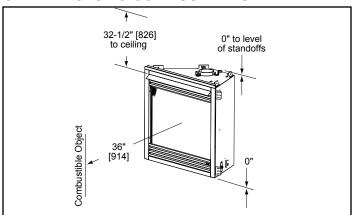
#### MANTEL LEG/WALL PROJECTIONS



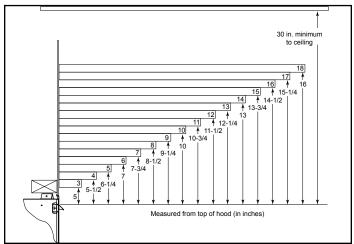
## FRAMING DIMENSIONS



## **CLEARANCES TO COMBUSTIBLES**



# **MANTEL PROJECTIONS**



PRODUCT LISTING CODES			
US	ANSI Z21.88b-2008		
CAN	CSA 2.33b-2008		
CUL US LISTED	UL307B		

Product information provided is not complete and is subject to change without notice. Product installation must adhere strictly to instructions accompanying product to avoid risk of fire and potential injury.

Additional information can be found online at www.heatilator.com



