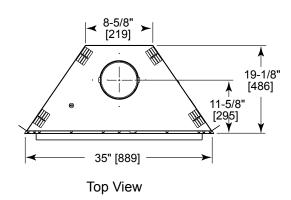
Specifications Novus NBV3630

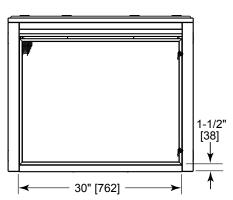


Please consult the manufacturer's installation manual for all details and requirements before making a final design layout decision.

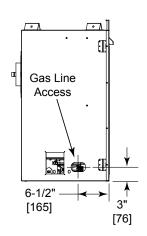
Novus NBV3630 B-Vent Gas Fireplace

MODEL	FRONT WIDTH		BACK WIDTH		HEIGHT		DEPTH		VIEWING AREA
NBV3630	Actual	Framing	Actual	Framing	Actual	Framing	Actual	Framing	30 x 22-5/8
	35	36	8-5/8	36	35-1/4	34-7/8	19-1/8	19-5/8	

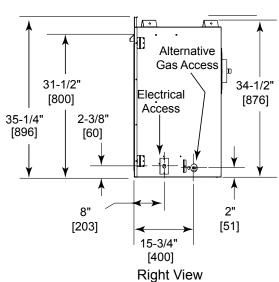




Front View



Left View

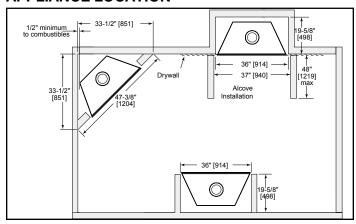


Specifications Novus NBV3630

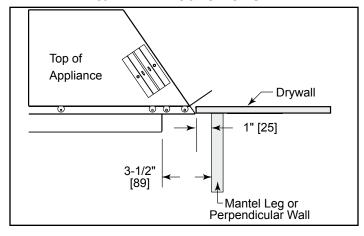
MINIMUM FIREPLACE CLEARANCES

AREA	TO COMBUSTIBLES (in inches)		
CLEARANCE TO CEILING	32-1/2		
COMBUSTIBLE/NON-COMBUSTIBLE FLOOR	0		
SIDES OF APPLIANCE	0		
FRONT OF APPLIANCE	36		

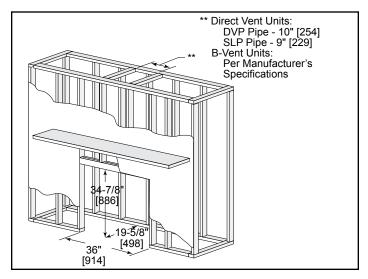
APPLIANCE LOCATION



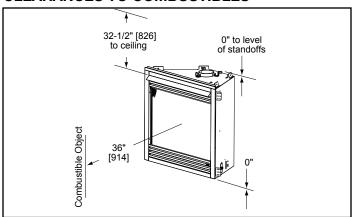
MANTEL LEG/WALL PROJECTIONS



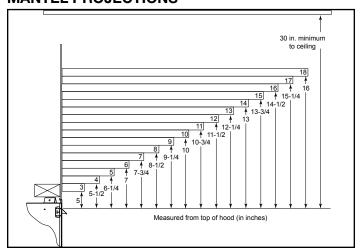
FRAMING DIMENSIONS



CLEARANCES TO COMBUSTIBLES



MANTEL PROJECTIONS



PRODUCT LISTING CODES				
US	ANSI Z21.88b-2008			
CAN	CSA 2.33b-2008			
C UL US LISTED	UL307B			

Product information provided is not complete and is subject to change without notice. Product installation must adhere strictly to instructions accompanying product to avoid risk of fire and potential injury.

Additional information can be found online at www.heatilator.com



