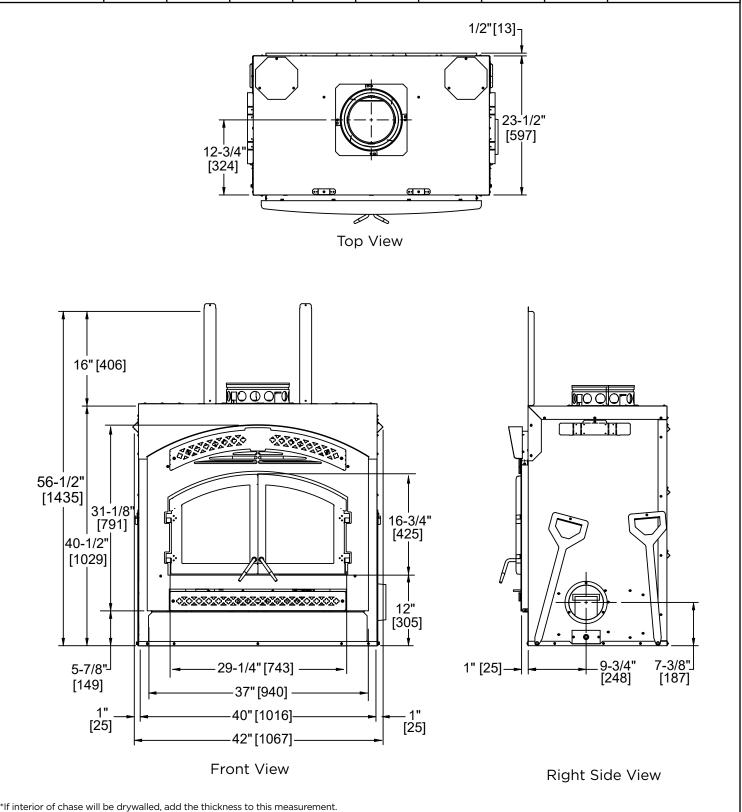
Specifications Northstar-C



Please consult the manufacturer's installation manual for all details and requirements before making a final design layout decision.

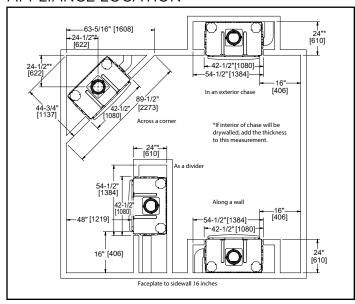
Northstar-C Wood-burning Fireplace

| MODEL | FRONT WIDTH | | BACK WIDTH | | HEIGHT | | DEPTH | | FIREBOX OPENING |
|-------------|-------------|---------|------------|---------|--------|---------|--------|---------|-----------------|
| NORTHSTAR-C | Actual | Framing | Actual | Framing | Actual | Framing | Actual | Framing | 37 x 31-1/8 |
| | 40 | 42-1/2 | 40 | 42-1/2 | 40-1/2 | 56-3/4 | 23-1/2 | 24* | |

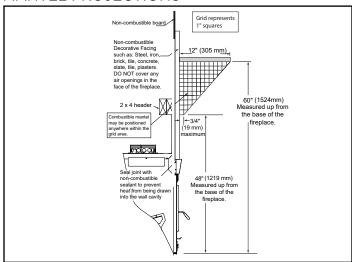


Specifications Northstar-C

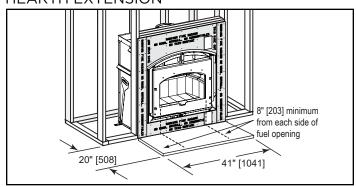
APPLIANCE LOCATION



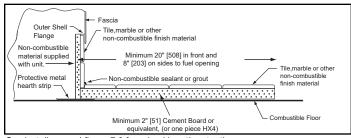
MANTEL PROJECTIONS



HEARTH EXTENSION

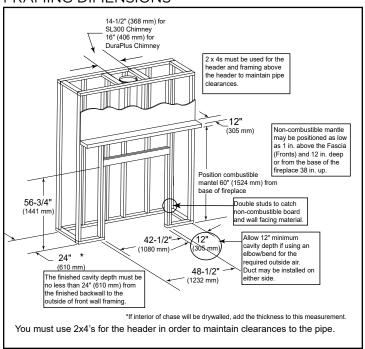


HEARTH EXTENSION CONSTRUCTION

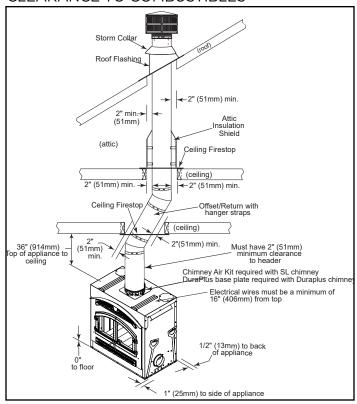


See install manual figure 7.8 for raised hearth extention.

FRAMING DIMENSIONS



CLEARANCE TO COMBUSTIBLES



| PRODUCT LISTING CODES | | | | |
|-----------------------|--------------|--|--|--|
| US | UL 127 | | | |
| CAN | ULC-S610-M87 | | | |

Product information provided is not complete and is subject to change without notice. Product installation must adhere strictly to instructions accompanying product to avoid risk of fire and potential injury.

Additional information can be found online at www.heatnglo.com



Lakeville, MN Phone: (888) 427-3973

Web: www.heatnglo.com

