Specifications LEGACY42-IFT

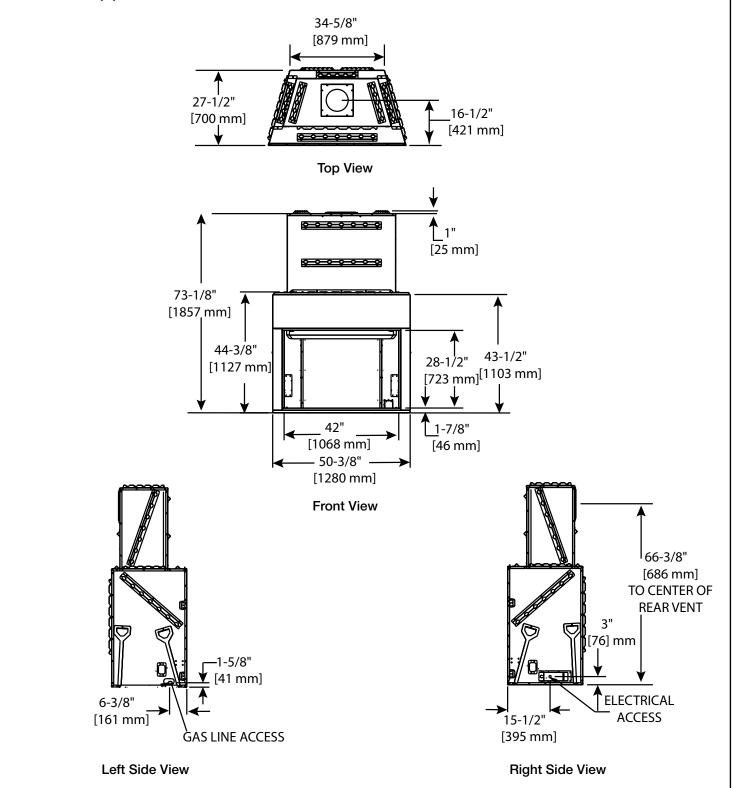


Please consult the manufacturer's installation manual for all details and requirements before making a final design layout decision.

Legacy42 TrueView Gas Fireplace

MODEL	FRONT WIDTH		BACK WIDTH		HEIGHT		DEPTH		VIEWING AREA
LEGACY42-IFT	Actual	Framing	Actual	Framing	Actual	Framing	Actual	Framing	42" x 28-1/2" [1067 x 724]
	50-3/8" [1280]	51-3/8" [1305]	34-5/8" [879]	51-3/8" [1305]	74-1/8" [1883]	74-5/8" [1895]	28-1/2" [724]	28" [711]	

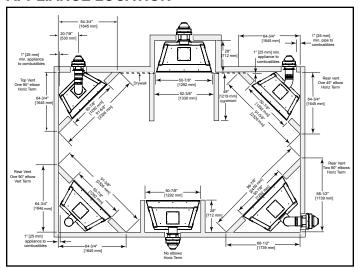
All standoffs measure 1" [25]. Clearance to standoffs is 0".



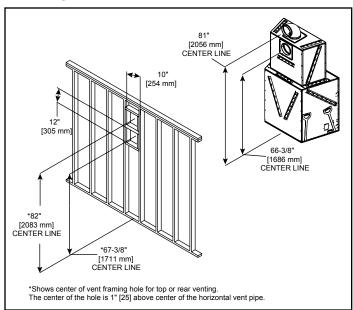
MINIMUM FIREPLACE CLEARANCES

AREA	TO COMBUSTIBLES
CLEARANCE TO CEILING	30" [762]
NON-COMBUSTIBLE FLOOR	0" [0]
COMBUSTIBLE FLOORING	0" [0]
BEHIND APPLIANCE	1" [25]
SIDES OF APPLIANCE	1" [25]
FRONT OF APPLIANCE	36" [914]

APPLIANCE LOCATION



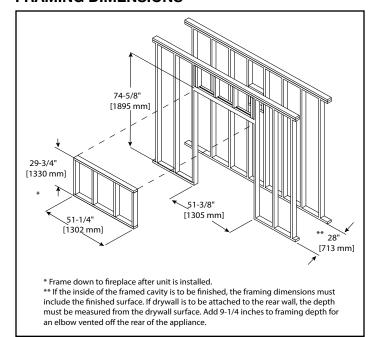
VENTING



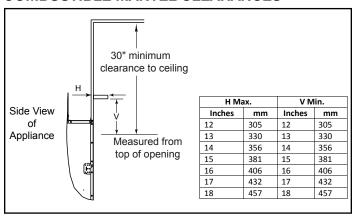
PRODUCT LISTING CODES					
US	ANSI Z21.50-2016				
CAN	CSA 2.22-2016				
c (UL) us LISTEE	UL307B				

Product information provided is not complete and is subject to change without notice. Product installation must adhere strictly to instructions accompanying product to avoid risk of fire and potential injury.

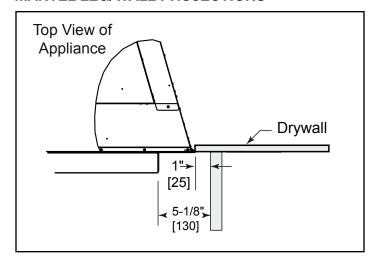
FRAMING DIMENSIONS



COMBUSTIBLE MANTEL CLEARANCES



MANTEL LEG/WALL PROJECTIONS



Additional information can be found online at www.heatnglo.com

