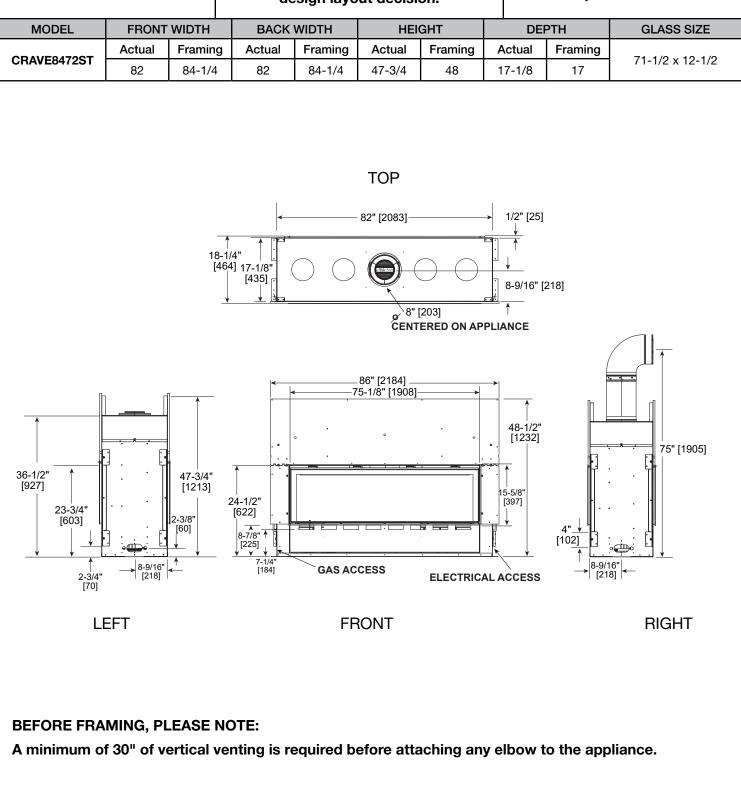
Specifications

The first name in fireplaces

Please consult the manufacturer's installation manual for all details and requirements before making a final design layout decision.

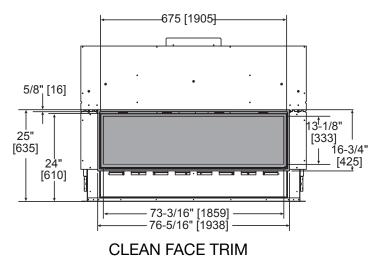
Crave8472ST 72" See-Through Direct Vent Gas Fireplace

Crave CRAVE8472ST

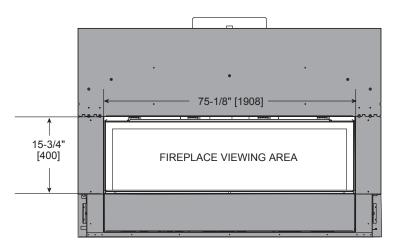


Additional information can be found online at www.heatilator.com

FRONT DIMENSIONS



- Rectangular holes on bottom of access panel <u>should be</u> <u>covered</u>.
- Approved for 0"-4" finishing material on inside fit method
- If finishing materials are 0-1" thick, the outer trim ring should be adjusted out so that the trim ring overlaps the finishing material. This is intended to provide the cleanest look.
- If finishing materials are 1-4" thick, install the trim ring all the way in and place finishing material over the trim ring.

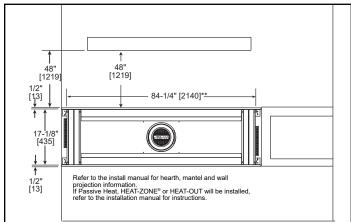


FINISHED OPENING DIMENSIONS

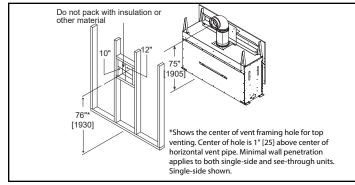
INSIDE FIT METHOD (CLEAN FACE TRIM)



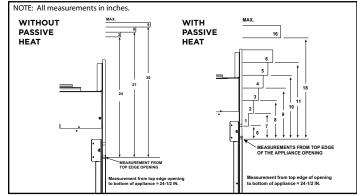
APPLIANCE LOCATION



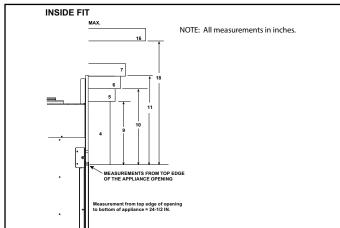
WALL PENETRATION



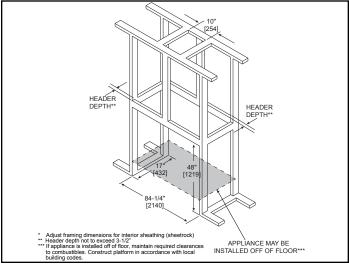
MANTEL PROJECTIONS - COMBUSTIBLE



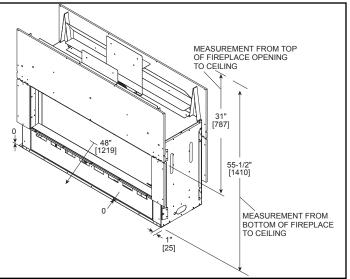
MANTEL PROJECTIONS - NON-COMBUSTIBLE



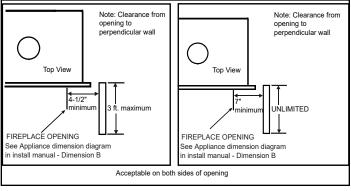
FRAMING DIMENSIONS



CLEARANCES TO COMBUSTIBLES



MANTEL LEG/WALL PROJECTIONS COMBUSTIBLE OR NON-COMBUSTIBLE



PRODUCT LISTING CODES	
US	ANSI Z21.88-2017
CAN	CSA 2.33-2017
CUL US LISTED	UL307B

Product information provided is not complete and is subject to change without notice. Product installation must adhere strictly to instructions accompanying product to avoid risk of fire and potential injury.

Additional information can be found online at www.heatilator.com

The first name in fireplaces

Lakeville, MN Phone: (800) 927-6841 Web: www.heatilator.com

