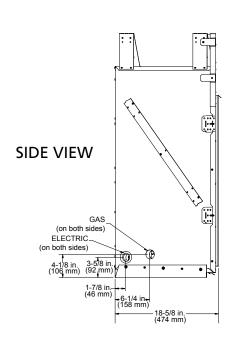
Specifications Courtyard 42

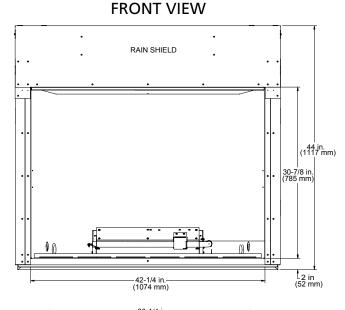


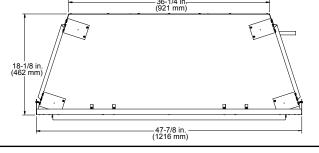
Please consult the manufacturer's installation manual for all details and requirements before making a final design layout decision.

Courtyard 42 Outdoor Gas Fireplace

MODEL	FRONT WIDTH		BACK WIDTH		HEIGHT		DEPTH		VIEWING AREA
	Actual	Framing	Actual	Framing	Actual	Framing	Actual	Framing	
ODCOUG-42	47-7/8" (1216mm)	49-3/8" (1254mm)	36-1/4" (921mm)	49-3/8" (1254mm)	44" (1117mm)	44-1/8" (1121mm)	18-1/8" (462mm)	18-3/8" (467mm)	42-1/4" x 30-7/8" (1074mm x 785mm)

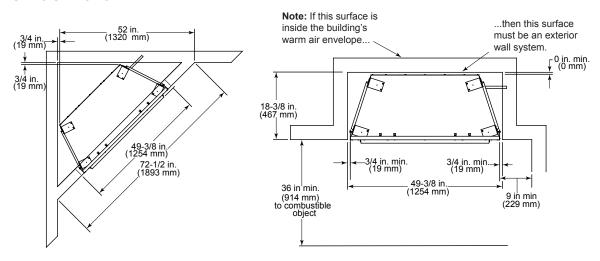






TOP VIEW

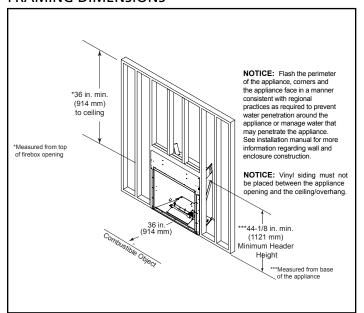
APPLIANCE LOCATIONS



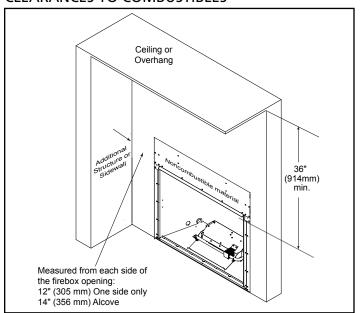
NOTICE: Illustrations reflect typical installations and are FOR DESIGN PURPOSES ONLY. Illustrations/diagrams are not drawn to scale. Actual installation may vary due to individual design preference.

Specifications Courtyard 42

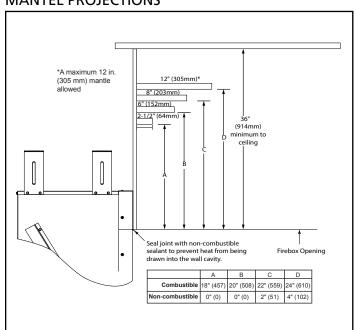
FRAMING DIMENSIONS



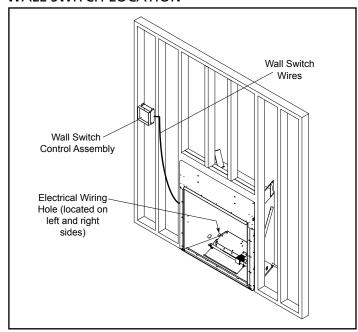
CLEARANCES TO COMBUSTIBLES



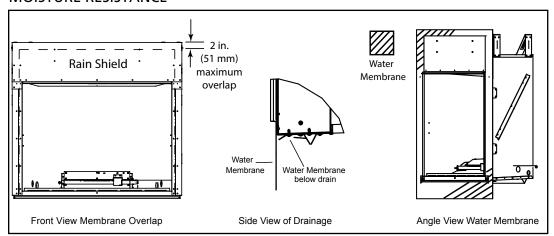
MANTEL PROJECTIONS



WALL SWITCH LOCATION



MOISTURE RESISTANCE



PROI	PRODUCT LISTING CODES				
US		ANSI Z21.97-2014			
CAN		CSA 2.41-2014			

Additional information can be found online at www.fireplaces.com.

Product information provided is not complete and is subject to change without notice. Product installation must adhere strictly to instructions accompanying product to avoid risk of fire and potential injury.



