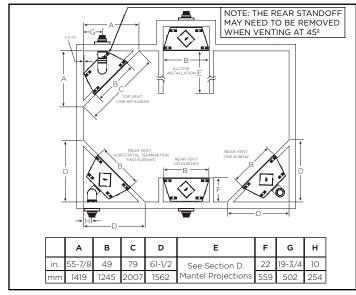


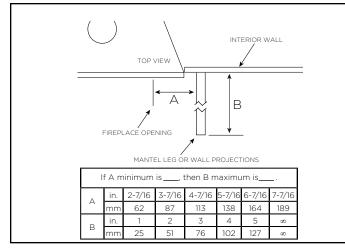
MINIMUM FIREPLACE CLEARANCES

AREA	TO COMBUSTIBLES (in inches)
CLEARANCE TO CEILING	25
NON-COMBUSTIBLE FLOOR	0
COMBUSTIBLE FLOORING	0
BEHIND APPLIANCE	1/2
SIDES OF APPLIANCE	1/2

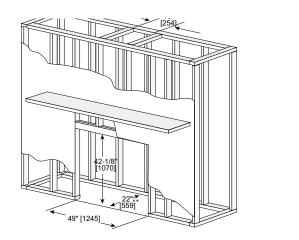
APPLIANCE LOCATION



MANTEL LEG/WALL PROJECTIONS

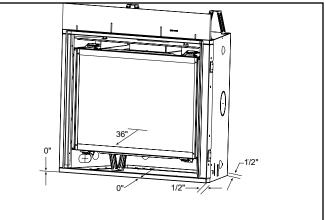


FRAMING DIMENSION

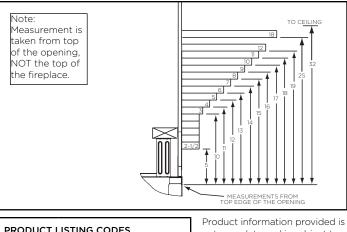


Adjust framing dimensions for interior sheathing (such as sheetrock) ** Add 12 inches for rear venting with one 90° elbow.

CLEARANCES TO COMBUSTIBLES



MANTEL PROJECTIONS



PRODUCT LISTING CODES

US	ANSI Z21.88b-2014
CAN	CSA 2.33a-2014
	UL307B

not complete and is subject to change without notice. Product installation must adhere strictly to instructions accompanying product to avoid risk of fire and potential injury.

Additional information can be found online at www.heatnglo.com



